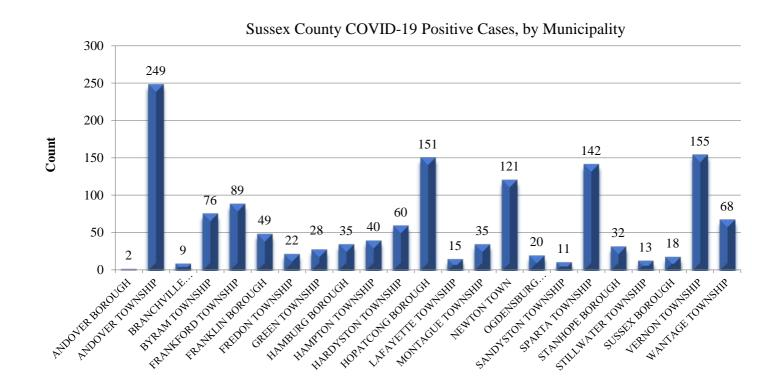
# Sussex County COVID-19 Weekly Report 01/01/2020 – 08/27/2020

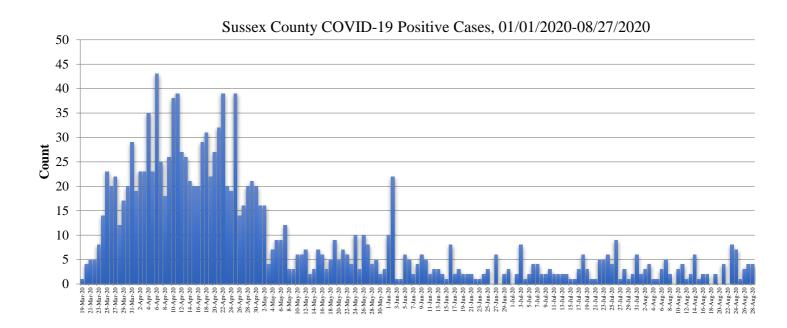
## **Table 1:** Sussex County Total COVID-19 Cases by Municipality

| Communicable Disease Reporting and Surveillance System | CDRSS STATISTICS REPO<br>DATE FOR REPORT<br>FROM 01/01/2020 TO 08/27/2<br>GROUP BY: TOTAL CASES BY MU | 2020             | 8/28/2020<br>Health |
|--|---|------------------|---------------------|
|  |   | COUN             | т                   |
| MUNICIPALITY: ANDOVER B                                | OROUGH  | 2                |                     |
| MUNICIPALITY: ANDOVER T                                | OWNSHIP   | 249              |                     |
| MUNICIPALITY: BRANCHVIL                                | LE BOROUGH  | 9                |                     |
| MUNICIPALITY: BYRAM TOV                                | VNSHIP  | 76               |                     |
| MUNICIPALITY: FRANKFORI                                | D TOWNSHIP  | 89               |                     |
| MUNICIPALITY: FRANKLIN B                               | OROUGH  | 49               |                     |
| MUNICIPALITY: FREDON TO                                | WNSHIP  | 22               |                     |
| MUNICIPALITY: GREEN TOW                                | VNSHIP  | 28               |                     |
| MUNICIPALITY: HAMBURG E                                | BOROUGH   | 35               |                     |
| MUNICIPALITY: HAMPTON T                                | OWNSHIP   | 40               |                     |
| MUNICIPALITY: HARDYSTO                                 | N TOWNSHIP  | 60               |                     |
| MUNICIPALITY: HOPATCON                                 | G BOROUGH   | 151              |                     |
| MUNICIPALITY: LAFAYETTE                                | TOWNSHIP  | 15               |                     |
| MUNICIPALITY: MONTAGUE                                 | TOWNSHIP  | 35               |                     |
| MUNICIPALITY: NEWTON TO                                | DWN   | 121              |                     |
| MUNICIPALITY: OGDENSBU                                 | RG BOROUGH  | 20               |                     |
| MUNICIPALITY: SANDYSTO                                 | NTOWNSHIP   | 11               |                     |
| MUNICIPALITY: SPARTA TO                                | WNSHIP  | 142              |                     |
| MUNICIPALITY: STANHOPE                                 | BOROUGH   | 32               |                     |
| MUNICIPALITY: STILLWATEI                               | R TOWNSHIP  | 13               |                     |
| MUNICIPALITY: SUSSEX BO                                | ROUGH   | 18               |                     |
| MUNICIPALITY: VERNON TO                                | WNSHIP  | 155              |                     |
| MUNICIPALITY: WANTAGE T                                | OWNSHIP   | 68               |                     |
|  | Т   | OTAL CASES 1,440 |                     |
|  |   |                  |                     |



#### Figure 1: Sussex County Total COVID-19 Cases by Municipality

Figure 2: Sussex County Positive COVID-19 Cases by Reported Date



| Table 2: Sussex | <b>County Positive</b> | COVID-19 Cases by Gend | ler |
|-----------------|------------------------|------------------------|-----|
|                 |                        |                        |     |

| Gender | Count | Percentage |
|--------|-------|------------|
| Female | 743   | 52%        |
| Male   | 697   | 48%        |

#### Figure 3: Sussex County Positive COVID-19 Cases by Gender

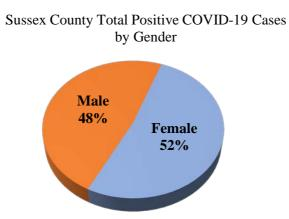
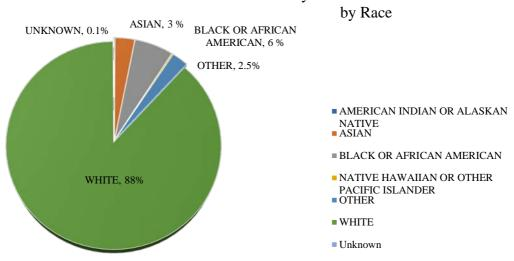


Table 3: Sussex County Positive COVID-19 Cases by Race

| Race                                      | Count | Percentage |
|---|-------|------------|
| AMERICAN INDIAN OR ALASKAN NATIVE         | 2     | 0.1%       |
| ASIAN                                     | 44    | 3%         |
| BLACK OR AFRICAN AMERICAN                 | 82    | 6%         |
| NATIVE HAWAIIAN OR OTHER PACIFIC ISLANDER | 3     | 0.2%       |
| OTHER                                     | 36    | 2.5%       |
| WHITE                                     | 1,271 | 88%        |
| UNKNOWN                                   | 2     | 0.1%       |

Figure 4: Sussex County Positive COVID-19 Cases by Race

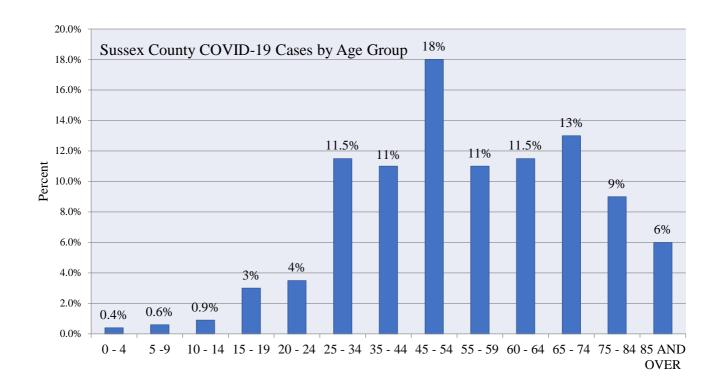


Sussex County Total Positive COVID-19 Cases

Table 4: Sussex County Positive COVID-19 Cases by Age

| Minimum Age | Average Age | Maximum Age |
|-------------|-------------|-------------|
| 3 Months    | 53Y 7M      | 105 Y       |

Figure 5: Sussex County Positive COVID-19 Cases by Age Group



### **Table 5:** Sussex County COVID-19 Deaths by Municipality, 01/01/2020 - 08/27/2020

| Communicable Disease Reporting and<br>Surveillance System<br>GRC | CDRSS STATISTICS RE<br>DATE FOR REPOR<br>FROM 01/01/2020 TO 08/2<br>DUP BY: DEATHS BY MUNICII | Г<br>27/2020       | 08/28/2020 |
|--|---|--------------------|------------|
|  |   |                    | COUNT      |
| MUNICIPALITY: ANDOVER  | RTOWNSHIP   |                    | 115        |
| MUNICIPALITY: BYRAM TO   | OWNSHIP   |                    | 3          |
| MUNICIPALITY: FRANKFC  | RD TOWNSHIP   |                    | 23         |
| MUNICIPALITY: FRANKLIN   | BOROUGH   |                    | 2          |
| MUNICIPALITY: FREDON   | TOWNSHIP  |                    | 1          |
| MUNICIPALITY: HAMBUR   | BOROUGH   |                    | 1          |
| MUNICIPALITY: HAMPTON  | TOWNSHIP  |                    | 3          |
| MUNICIPALITY: HARDYST  | ON TOWNSHIP   |                    | 3          |
| MUNICIPALITY: HOPATCO  | NG BOROUGH  |                    | 7          |
| MUNICIPALITY: MONTAGE  | JE TOWNSHIP   |                    | 4          |
| MUNICIPALITY: NEWTON   | TOWN  |                    | 12         |
| MUNICIPALITY: OGDENSE  | BURG BOROUGH  |                    | 1          |
| MUNICIPALITY: SANDYST  | ON TOWNSHIP   |                    | 1          |
| MUNICIPALITY: SPARTA   | OWNSHIP   |                    | 12         |
| MUNICIPALITY: STANHOF  | E BOROUGH   |                    | 1          |
| MUNICIPALITY: SUSSEX   | BOROUGH   |                    | 1          |
| MUNICIPALITY: VERNON   | TOWNSHIP  |                    | 6          |
| MUNICIPALITY: WANTAGI  | TOWNSHIP  |                    | 1          |
|  |   | TOTAL FOR PAT DIED | 197        |
|  |   |                    |            |

## Table 6: Sussex County New Reported COVID-19 Related Deaths - 08/27/2020

| Deceased | Age | Gender | Township | Date of Death | Case Status |
|----------|-----|--------|----------|---------------|-------------|
| 0        |     |        |          |               |             |
|          |     |        |          |               |             |

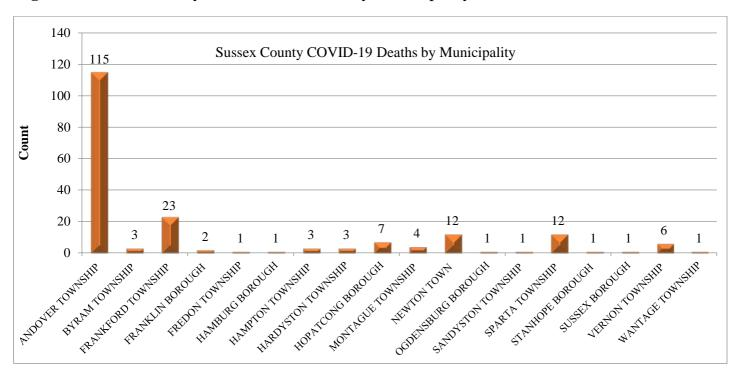
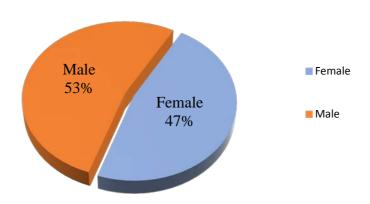


Figure 6: Sussex County COVID-19 Deaths by Municipality

Table 7: Sussex County COVID-19 Deaths by Gender

| Gender | Count | Percentage |
|--------|-------|------------|
| Female | 92    | 47%        |
| Male   | 105   | 53%        |

Figure 7: Sussex County COVID-19 Deaths by Gender



Sussex County COVID-19 Deaths by Gender

| Race               | Count | Percentage |
|--------------------|-------|------------|
| White              | 166   | 84%        |
| African American   | 24    | 12%        |
| Asian              | 4     | 2%         |
| AMERICAN INDIAN OR |       |            |
| ALASKAN NATIVE     | 1     | 0.5%       |
| Other              | 2     | 1%         |

#### Table 8: Sussex County COVID-19 Deaths by Race

Figure 8: Sussex County COVID-19 Deaths by Race

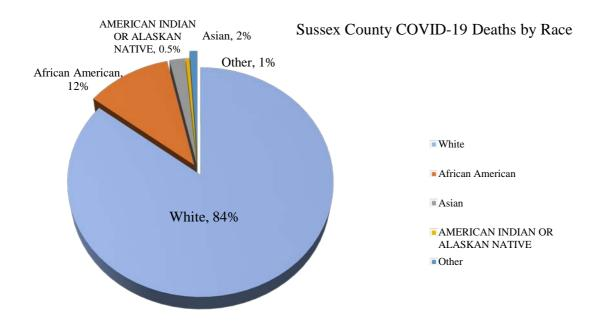
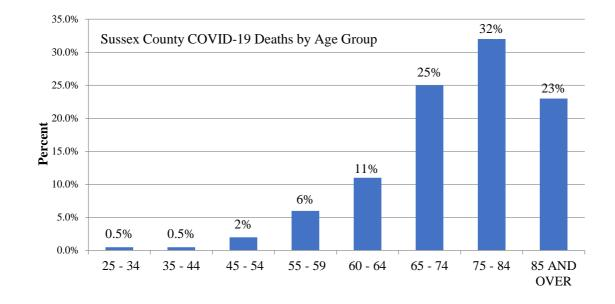


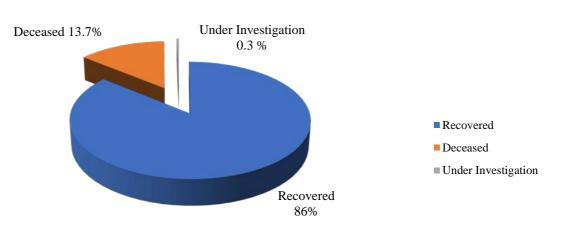
Figure 9: Sussex County COVID-19 Deaths by Age Group



| Table 9: Sussex | County ( | COVID-19 | Cases by Outcor | me - 08/27/2020 |
|-----------------|----------|----------|-----------------|-----------------|
|-----------------|----------|----------|-----------------|-----------------|

| Total Number of Cases | Total Number of Cases<br>Recovered | Total Number of Cases<br>Deceased | Total Number of Cases<br>Under Investigation |
|-----------------------|------------------------------------|-----------------------------------|--|
| 1,440                 | 1,239                              | 197                               | 4  |

Figure 10: Sussex County COVID-19 Cases by Outcome



Sussex County COVID-19 By Outcome

\_END\_ August 28, 2020