Sussex County COVID-19 Weekly Report 01/01/2020 – 07/30/2020

Table 1: Sussex County Total COVID-19 Cases by Municipality

Communicable Disease Reporting and Surveillance System

CDRSS STATISTICS REPORT

DATE FOR REPORT

FROM 01/01/2020 TO 07/30/2020

DUP BY: TOTAL CASES BY MUNICIPALITY



		COUNT
MUNICIPALITY: ANDOVER BOROUGH		2
MUNICIPALITY: ANDOVER TOWNSHIP		242
MUNICIPALITY: BRANCHVILLE BOROUGH		9
MUNICIPALITY: BYRAM TOWNSHIP		69
MUNICIPALITY: FRANKFORD TOWNSHIP		86
MUNICIPALITY: FRANKLIN BOROUGH		47
MUNICIPALITY: FREDON TOWNSHIP		20
MUNICIPALITY: GREEN TOWNSHIP		28
MUNICIPALITY: HAMBURG BOROUGH		31
MUNICIPALITY: HAMPTON TOWNSHIP		36
MUNICIPALITY: HARDYSTON TOWNSHIP		57
MUNICIPALITY: HOPATCONG BOROUGH		142
MUNICIPALITY: LAFAYETTE TOWNSHIP		14
MUNICIPALITY: MONTAGUE TOWNSHIP		33
MUNICIPALITY: NEWTON TOWN		111
MUNICIPALITY: OGDENSBURG BOROUGH		17
MUNICIPALITY: SANDYSTON TOWNSHIP		8
MUNICIPALITY: SPARTA TOWNSHIP		126
MUNICIPALITY: STANHOPE BOROUGH		25
MUNICIPALITY: STILLWATER TOWNSHIP		14
MUNICIPALITY: SUSSEX BOROUGH		17
MUNICIPALITY: VERNON TOWNSHIP		143
MUNICIPALITY: WANTAGE TOWNSHIP		63
	TOTAL CASES	1,340

Figure 1: Sussex County Total COVID-19 Cases by Municipality

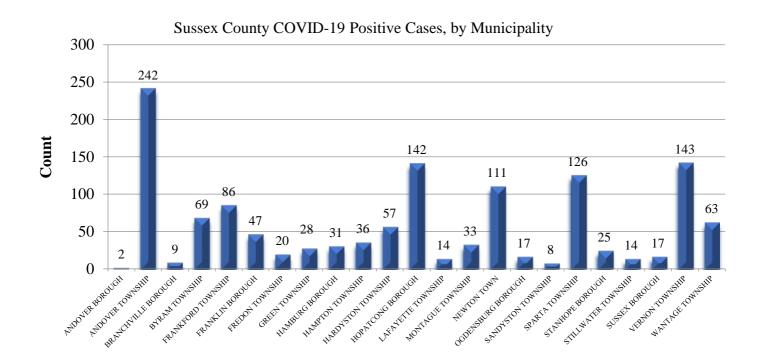


Figure 2: Sussex County Positive COVID-19 Cases by Reported Date

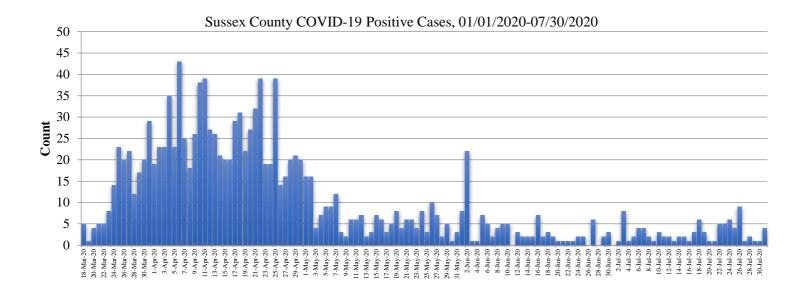


Table 2: Sussex County Positive COVID-19 Cases by Gender

Gender	Count	Percentage
Female	692	52%
Male	648	48%

Figure 3: Sussex County Positive COVID-19 Cases by Gender

Sussex County Total Positive COVID-19 Cases by Gender

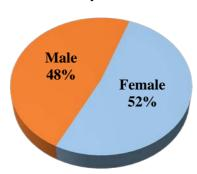


Table 3: Sussex County Positive COVID-19 Cases by Race

Race	Count	Percentage
AMERICAN INDIAN OR ALASKAN NATIVE	2	0.1%
ASIAN	41	3%
BLACK OR AFRICAN AMERICAN	77	6%
NATIVE HAWAIIAN OR OTHER PACIFIC ISLANDER	3	0.3%
WHITE	1,167	87%
OTHER	38	3%
UNKNOWN	12	1%

Figure 4: Sussex County Positive COVID-19 Cases by Race

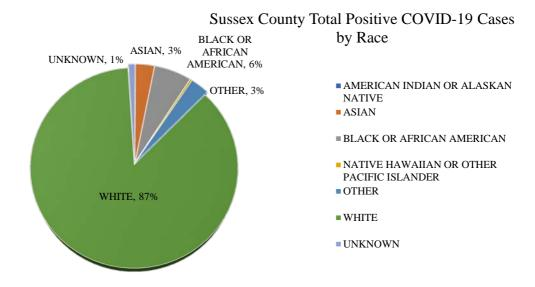


Table 4: Sussex County Positive COVID-19 Cases by Age

Minimum Age	Average Age	Maximum Age
3 Months	55Y 9M	105 Y

Figure 5: Sussex County Positive COVID-19 Cases by Age Group

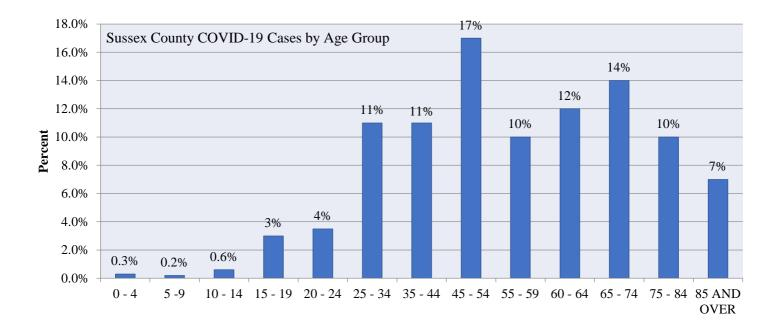


Table 5: Sussex County COVID-19 Deaths by Municipality, 01/01/2020 - 07/30/2020

Communicable Disease Reporting and Surveillance System

DATE FOR REPORT FROM 01/01/2020 TO 07/30/2020 GROUP BY: DEATHS BY MUNICIPATILTY



MUNICIPALITY: ANDOVER TOWNSHIP MUNICIPALITY: BYRAM TOWNSHIP MUNICIPALITY: FRANKFORD TOWNSHIP MUNICIPALITY: FRANKIN BOROUGH MUNICIPALITY: FREDON TOWNSHIP MUNICIPALITY: HAMBURG BOROUGH MUNICIPALITY: HAMBURG BOROUGH MUNICIPALITY: HAMPTON TOWNSHIP MUNICIPALITY: HARDYSTON TOWNSHIP MUNICIPALITY: HOPATCONG BOROUGH MUNICIPALITY: MONTAGUE TOWNSHIP MUNICIPALITY: NEWTON TOWN MUNICIPALITY: OGDENSBURG BOROUGH MUNICIPALITY: SANDYSTON TOWNSHIP MUNICIPALITY: SANDYSTON TOWNSHIP MUNICIPALITY: SANDYSTON TOWNSHIP MUNICIPALITY: STANHOPE BOROUGH MUNICIPALITY: STILLWATER TOWNSHIP 10 MUNICIPALITY: STILLWATER TOWNSHIP 11 MUNICIPALITY: SUSSEX BOROUGH	COUNT	
MUNICIPALITY: FRANKFORD TOWNSHIP MUNICIPALITY: FREDON TOWNSHIP MUNICIPALITY: HAMBURG BOROUGH MUNICIPALITY: HAMBURG BOROUGH MUNICIPALITY: HAMPTON TOWNSHIP MUNICIPALITY: HARDYSTON TOWNSHIP MUNICIPALITY: HOPATCONG BOROUGH MUNICIPALITY: MONTAGUE TOWNSHIP MUNICIPALITY: NEWTON TOWN MUNICIPALITY: OGDENSBURG BOROUGH MUNICIPALITY: SANDYSTON TOWNSHIP MUNICIPALITY: SANDYSTON TOWNSHIP MUNICIPALITY: SANDYSTON TOWNSHIP MUNICIPALITY: SANDYSTON TOWNSHIP MUNICIPALITY: STANHOPE BOROUGH MUNICIPALITY: STANHOPE BOROUGH MUNICIPALITY: STANHOPE BOROUGH MUNICIPALITY: STANHOPE BOROUGH MUNICIPALITY: STILLWATER TOWNSHIP 1 MUNICIPALITY: STILLWATER TOWNSHIP 1 MUNICIPALITY: STILLWATER TOWNSHIP 1 MUNICIPALITY: STILLWATER TOWNSHIP	112	MUNICIPALITY: ANDOVER TOWNSHIP
MUNICIPALITY: FRANKLIN BOROUGH MUNICIPALITY: FREDON TOWNSHIP MUNICIPALITY: HAMBURG BOROUGH MUNICIPALITY: HAMPTON TOWNSHIP MUNICIPALITY: HARDYSTON TOWNSHIP MUNICIPALITY: HOPATCONG BOROUGH MUNICIPALITY: MONTAGUE TOWNSHIP MUNICIPALITY: NEWTON TOWN MUNICIPALITY: OGDENSBURG BOROUGH MUNICIPALITY: OGDENSBURG BOROUGH MUNICIPALITY: SANDYSTON TOWNSHIP MUNICIPALITY: SANDYSTON TOWNSHIP MUNICIPALITY: STANHOPE BOROUGH MUNICIPALITY: STANHOPE BOROUGH MUNICIPALITY: STANHOPE BOROUGH MUNICIPALITY: STANHOPE BOROUGH MUNICIPALITY: STILLWATER TOWNSHIP 1 MUNICIPALITY: STILLWATER TOWNSHIP 1	3	MUNICIPALITY: BYRAM TOWNSHIP
MUNICIPALITY: FREDON TOWNSHIP MUNICIPALITY: HAMBURG BOROUGH MUNICIPALITY: HAMPTON TOWNSHIP MUNICIPALITY: HARDYSTON TOWNSHIP MUNICIPALITY: HOPATCONG BOROUGH MUNICIPALITY: MONTAGUE TOWNSHIP MUNICIPALITY: NEWTON TOWN MUNICIPALITY: OGDENSBURG BOROUGH MUNICIPALITY: OGDENSBURG BOROUGH MUNICIPALITY: SANDYSTON TOWNSHIP MUNICIPALITY: SPARTA TOWNSHIP MUNICIPALITY: STANHOPE BOROUGH MUNICIPALITY: STANHOPE BOROUGH MUNICIPALITY: STILLWATER TOWNSHIP 1 MUNICIPALITY: STILLWATER TOWNSHIP 1 MUNICIPALITY: STILLWATER TOWNSHIP 1	23	MUNICIPALITY: FRANKFORD TOWNSHIP
MUNICIPALITY: HAMBURG BOROUGH MUNICIPALITY: HAMPTON TOWNSHIP 3 MUNICIPALITY: HARDYSTON TOWNSHIP 3 MUNICIPALITY: HOPATCONG BOROUGH 8 MUNICIPALITY: MONTAGUE TOWNSHIP 4 MUNICIPALITY: NEWTON TOWN 12 MUNICIPALITY: OGDENSBURG BOROUGH 1 MUNICIPALITY: SANDYSTON TOWNSHIP 1 MUNICIPALITY: SANDYSTON TOWNSHIP 1 MUNICIPALITY: SPARTA TOWNSHIP 11 MUNICIPALITY: STANHOPE BOROUGH 1 MUNICIPALITY: STILLWATER TOWNSHIP 1 MUNICIPALITY: STILLWATER TOWNSHIP 1	2	MUNICIPALITY: FRANKLIN BOROUGH
MUNICIPALITY: HAMPTON TOWNSHIP 3 MUNICIPALITY: HARDYSTON TOWNSHIP 3 MUNICIPALITY: HOPATCONG BOROUGH 8 MUNICIPALITY: MONTAGUE TOWNSHIP 4 MUNICIPALITY: NEWTON TOWN 12 MUNICIPALITY: OGDENSBURG BOROUGH 1 MUNICIPALITY: SANDYSTON TOWNSHIP 1 MUNICIPALITY: SPARTA TOWNSHIP 11 MUNICIPALITY: STANHOPE BOROUGH 1 MUNICIPALITY: STANHOPE BOROUGH 1 MUNICIPALITY: STILLWATER TOWNSHIP 1	1	MUNICIPALITY: FREDON TOWNSHIP
MUNICIPALITY: HARDYSTON TOWNSHIP MUNICIPALITY: HOPATCONG BOROUGH MUNICIPALITY: MONTAGUE TOWNSHIP MUNICIPALITY: NEWTON TOWN MUNICIPALITY: OGDENSBURG BOROUGH MUNICIPALITY: SANDYSTON TOWNSHIP MUNICIPALITY: SPARTA TOWNSHIP MUNICIPALITY: STANHOPE BOROUGH MUNICIPALITY: STANHOPE BOROUGH MUNICIPALITY: STILLWATER TOWNSHIP 1 MUNICIPALITY: STILLWATER TOWNSHIP 1	1	MUNICIPALITY: HAMBURG BOROUGH
MUNICIPALITY: HOPATCONG BOROUGH MUNICIPALITY: MONTAGUE TOWNSHIP MUNICIPALITY: NEWTON TOWN 12 MUNICIPALITY: OGDENSBURG BOROUGH MUNICIPALITY: SANDYSTON TOWNSHIP 11 MUNICIPALITY: SPARTA TOWNSHIP 11 MUNICIPALITY: STANHOPE BOROUGH 11 MUNICIPALITY: STANHOPE BOROUGH 11	3	MUNICIPALITY: HAMPTON TOWNSHIP
MUNICIPALITY: MONTAGUE TOWNSHIP MUNICIPALITY: NEWTON TOWN 12 MUNICIPALITY: OGDENSBURG BOROUGH 1 MUNICIPALITY: SANDYSTON TOWNSHIP 1 MUNICIPALITY: SPARTA TOWNSHIP 11 MUNICIPALITY: STANHOPE BOROUGH 1 MUNICIPALITY: STILLWATER TOWNSHIP 1	3	MUNICIPALITY: HARDYSTON TOWNSHIP
MUNICIPALITY: NEWTON TOWN 12 MUNICIPALITY: OGDENSBURG BOROUGH 1 MUNICIPALITY: SANDYSTON TOWNSHIP 11 MUNICIPALITY: SPARTA TOWNSHIP 11 MUNICIPALITY: STANHOPE BOROUGH 1 MUNICIPALITY: STILLWATER TOWNSHIP 1	8	MUNICIPALITY: HOPATCONG BOROUGH
MUNICIPALITY: OGDENSBURG BOROUGH MUNICIPALITY: SANDYSTON TOWNSHIP MUNICIPALITY: SPARTA TOWNSHIP MUNICIPALITY: STANHOPE BOROUGH MUNICIPALITY: STILLWATER TOWNSHIP 1 1 1 1 1 1 1 1 1 1 1 1 1	4	MUNICIPALITY: MONTAGUE TOWNSHIP
MUNICIPALITY: SANDYSTON TOWNSHIP MUNICIPALITY: SPARTA TOWNSHIP 11 MUNICIPALITY: STANHOPE BOROUGH 1 MUNICIPALITY: STILLWATER TOWNSHIP 1	12	MUNICIPALITY: NEWTON TOWN
MUNICIPALITY: SPARTA TOWNSHIP MUNICIPALITY: STANHOPE BOROUGH MUNICIPALITY: STILLWATER TOWNSHIP 1	1	MUNICIPALITY: OGDENSBURG BOROUGH
MUNICIPALITY: STANHOPE BOROUGH 1 MUNICIPALITY: STILLWATER TOWNSHIP 1	1	MUNICIPALITY: SANDYSTON TOWNSHIP
MUNICIPALITY: STILLWATER TOWNSHIP 1	11	MUNICIPALITY: SPARTA TOWNSHIP
	1	MUNICIPALITY: STANHOPE BOROUGH
MUNICIPALITY: SUSSEX BOROUGH 1	1	MUNICIPALITY: STILLWATER TOWNSHIP
	1	MUNICIPALITY: SUSSEX BOROUGH
MUNICIPALITY: VERNON TOWNSHIP 6	6	MUNICIPALITY: VERNON TOWNSHIP
MUNICIPALITY: WANTAGE TOWNSHIP 1	1	MUNICIPALITY: WANTAGE TOWNSHIP
TOTAL FOR PAT DIED 195	TOTAL FOR PAT DIED 195	

Table 6: Sussex County New Reported COVID-19 Related Deaths - 07/30/2020

Deceased	Age	Gender	Township	Date of Death	Case Status
0					

Figure 6: Sussex County COVID-19 Deaths by Municipality

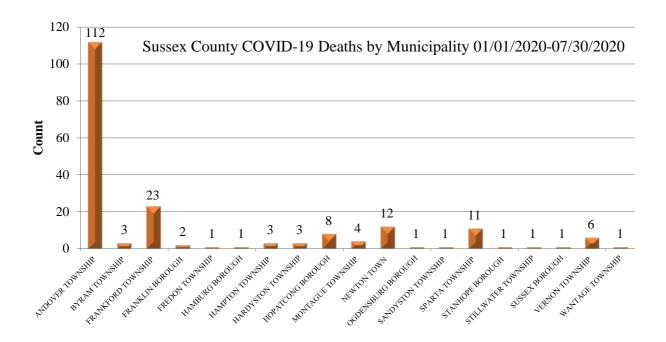


Table 7: Sussex County COVID-19 Deaths by Gender

Gender	Count	Percentage
Female	92	47%
Male	103	53%

Figure 7: Sussex County COVID-19 Deaths by Gender



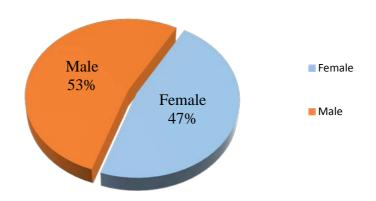


Table 8: Sussex County COVID-19 Deaths by Race

Race	Count	Percentage
White	165	85%
African American	23	11%
Asian	4	2%
AMERICAN INDIAN OR		
ALASKAN NATIVE	1	0.5%
Other	2	1%

Figure 8: Sussex County COVID-19 Deaths by Race

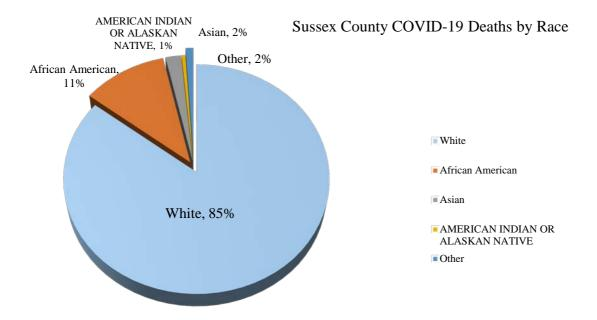


Figure 9: Sussex County COVID-19 Deaths by Age Group

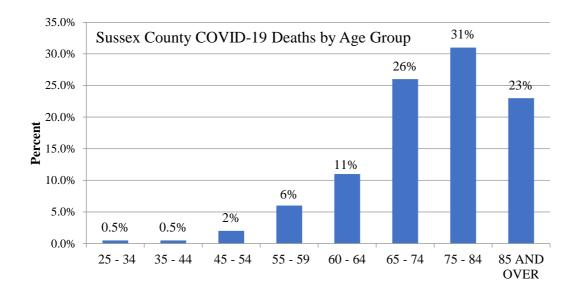
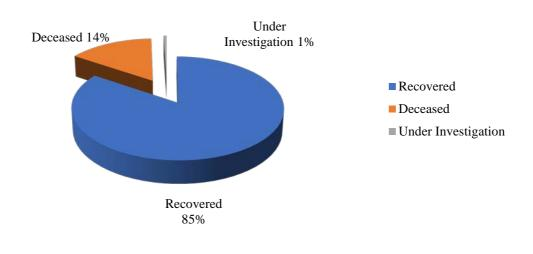


Table 9: Sussex County COVID-19 Cases by Outcome – 07/30/2020

Total Number of Cases	Total Number of Cases Recovered	Total Number of Cases Deceased	Total Number of Cases Under Investigation
1,340	1,134	195	11

Figure 10: Sussex County COVID-19 Cases by Outcome

Sussex County COVID-19 By Outcome



END July 31, 2020