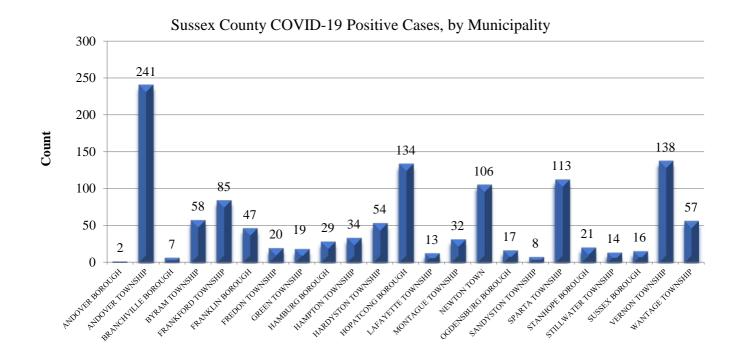
# Sussex County COVID-19 Weekly Report 01/01/2020 – 07/09/2020

### Table 1: Sussex County Total COVID-19 Cases by Municipality

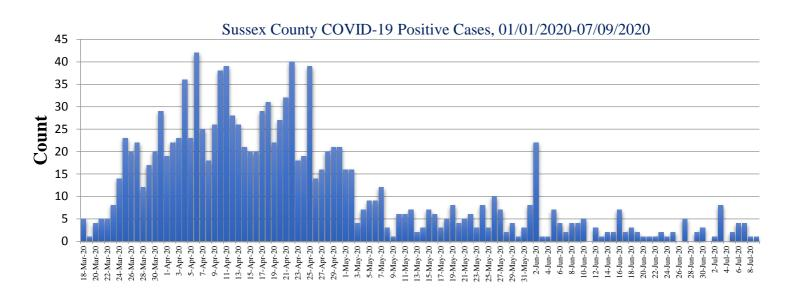
| Communicable Disease Reporting and<br>Surveillance System | CDRSS STATISTICS REPORT<br>DATE FOR REPORT<br>FROM 01/01/2020 TO 07/09/2020<br>GROUP BY: TOTAL CASES BY MUNICIP | 07/10/2020   |
|---|---|--------------|
|   |   | COUNT        |
| MUNICIPALITY: ANDOVER E                                   | BOROUGH   | 2            |
| MUNICIPALITY: ANDOVER                                     | TOWNSHIP  | 241          |
| MUNICIPALITY: BRANCHVIL                                   | LE BOROUGH  | 7            |
| MUNICIPALITY: BYRAM TO                                    | WNSHIP  | 58           |
| MUNICIPALITY: FRANKFOR                                    | D TOWNSHIP  | 85           |
| MUNICIPALITY: FRANKLIN                                    | BOROUGH   | 47           |
| MUNICIPALITY: FREDON TO                                   | DWNSHIP   | 20           |
| MUNICIPALITY: GREEN TO                                    | WNSHIP  | 19           |
| MUNICIPALITY: HAMBURG                                     | BOROUGH   | 29           |
| MUNICIPALITY: HAMPTON                                     | TOWNSHIP  | 34           |
| MUNICIPALITY: HARDYSTO                                    | N TOWNSHIP  | 54           |
| MUNICIPALITY: HOPATCON                                    | IG BOROUGH  | 134          |
| MUNICIPALITY: LAFAYETTE                                   | TOWNSHIP  | 13           |
| MUNICIPALITY: MONTAGUE                                    | ETOWNSHIP   | 32           |
| MUNICIPALITY: NEWTON TO                                   | OWN   | 106          |
| MUNICIPALITY: OGDENSBL                                    | JRG BOROUGH   | 17           |
| MUNICIPALITY: SANDYSTO                                    | N TOWNSHIP  | 8            |
| MUNICIPALITY: SPARTA TC                                   | DWNSHIP   | 113          |
| MUNICIPALITY: STANHOPE                                    | BOROUGH   | 21           |
| MUNICIPALITY: STILLWATE                                   | R TOWNSHIP  | 14           |
| MUNICIPALITY: SUSSEX BC                                   | DROUGH  | 16           |
| MUNICIPALITY: VERNON TO                                   | DWNSHIP   | 138          |
| MUNICIPALITY: WANTAGE                                     | TOWNSHIP  | 57           |
|   | TOTAL   | CASES 1,265* |

\*(2 prior reported positive cases have been reclassified by lab with negative test results)



#### Figure 1: Sussex County Total COVID-19 Cases by Municipality

Figure 2: Sussex County Positive COVID-19 Cases by Reported Date



#### Table 2: Sussex County Positive COVID-19 Cases by Gender

| Gender | Count | Percentage |
|--------|-------|------------|
| Female | 654   | 52%        |
| Male   | 611   | 48%        |

Figure 3: Sussex County Positive COVID-19 Cases by Gender

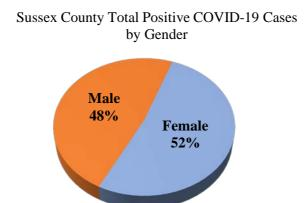
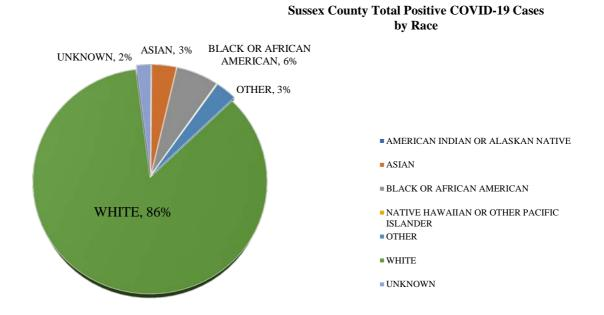


Table 3: Sussex County Positive COVID-19 Cases by Race

| Race                                      | Count | Percentage |
|---|-------|------------|
| AMERICAN INDIAN OR ALASKAN NATIVE         | 2     | 0.1%       |
| ASIAN                                     | 40    | 3%         |
| BLACK OR AFRICAN AMERICAN                 | 75    | 6%         |
| NATIVE HAWAIIAN OR OTHER PACIFIC ISLANDER | 3     | 0.3%       |
| WHITE                                     | 1,086 | 86%        |
| OTHER                                     | 37    | 3%         |
| UNKNOWN                                   | 22    | 2%         |

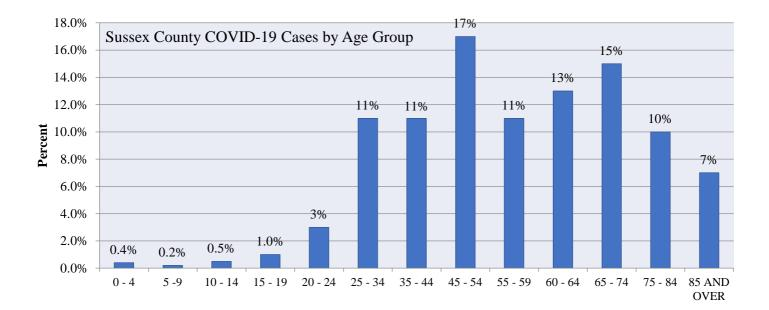
Figure 4: Sussex County Positive COVID-19 Cases by Race



### Table 4: Sussex County Positive COVID-19 Cases by Age

| Minimum Age Average Age |        | Maximum Age |
|-------------------------|--------|-------------|
| 3 Months                | 55Y 9M | 105 Y       |

Figure 5: Sussex County Positive COVID-19 Cases by Age Group



## **Table 5:** Sussex County COVID-19 Deaths by Municipality, 01/01/2020 - 07/09/2020

| Communicable Disease Reporting and<br>Surveillance System | CDRSS STATISTICS REA<br>DATE FOR REPORT<br>FROM 01/01/2020 TO 07/0<br>OUP BY: DEATHS BY MUNICIF | r<br>19/2020          | 07/10/2020<br><b>Health</b><br>anay Department of Health |
|---|---|-----------------------|--|
|   |   | COU                   | NT   |
| MUNICIPALITY: ANDOVER                                     | TOWNSHIP  | 11                    | 1  |
| MUNICIPALITY: BYRAM TO                                    | DWNSHIP   | :                     | 3  |
| MUNICIPALITY: FRANKFO                                     | RD TOWNSHIP   | 2                     | 3  |
| MUNICIPALITY: FRANKLIN                                    | IBOROUGH  | :                     | 2  |
| MUNICIPALITY: FREDON                                      | TOWNSHIP  |                       | 1  |
| MUNICIPALITY: HAMBURG                                     | BOROUGH   |                       | 1  |
| MUNICIPALITY: HAMPTON                                     | ITOWNSHIP   | :                     | 3  |
| MUNICIPALITY: HARDYST                                     | ON TOWNSHIP   | :                     | 3  |
| MUNICIPALITY: HOPATCC                                     | NG BOROUGH  |                       | 8  |
| MUNICIPALITY: MONTAGU                                     | JE TOWNSHIP   |                       | 4  |
| MUNICIPALITY: NEWTON                                      | TOWN  | 1:                    | 2  |
| MUNICIPALITY: OGDENSE                                     | BURG BOROUGH  |                       | 1  |
| MUNICIPALITY: SANDYST                                     | ON TOWNSHIP   |                       | 1  |
| MUNICIPALITY: SPARTA T                                    | OWNSHIP   |                       | 11   |
| MUNICIPALITY: STANHOP                                     | E BOROUGH   |                       | 1  |
| MUNICIPALITY: STILLWAT                                    | ER TOWNSHIP   |                       | 1  |
| MUNICIPALITY: SUSSEX E                                    | BOROUGH   |                       | 1  |
| MUNICIPALITY: VERNON                                      | TOWNSHIP  |                       | 6  |
| MUNICIPALITY: WANTAG                                      | E TOWNSHIP  |                       | 1  |
|   |   | TOTAL FOR PAT DIED 19 | 4  |

# Table 6: Sussex County New Reported COVID-19 Related Deaths - 07/09/2020

| Deceased | Age | Gender | Township | Date of Death | Case Status |
|----------|-----|--------|----------|---------------|-------------|
| 0        |     |        |          |               |             |



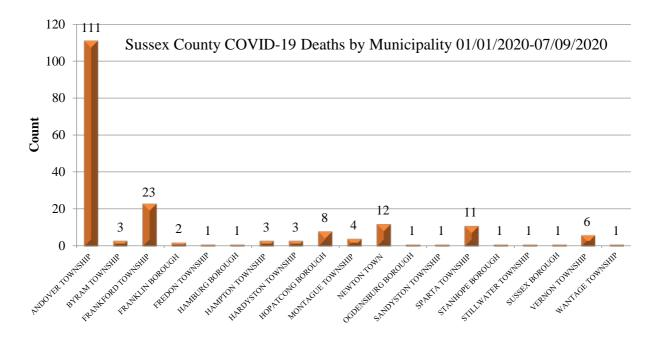
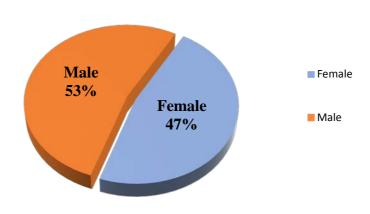


Table 7: Sussex County COVID-19 Deaths by Gender

| Gender | Count | Percentage |
|--------|-------|------------|
| Female | 92    | 47%        |
| Male   | 102   | 53%        |

Figure 7: Sussex County COVID-19 Deaths by Gender



#### Sussex County COVID-19 Deaths by Gender

| Race               | Count | Percentage |
|--------------------|-------|------------|
| White              | 164   | 85%        |
| African American   | 22    | 11%        |
| Asian              | 4     | 2%         |
| AMERICAN INDIAN OR |       |            |
| ALASKAN NATIVE     | 1     | 0.5%       |
| Other              | 2     | 1%         |
| Unknown            | 1     | 0.5%       |

Table 8: Sussex County COVID-19 Deaths by Race

Figure 8: Sussex County COVID-19 Deaths by Race

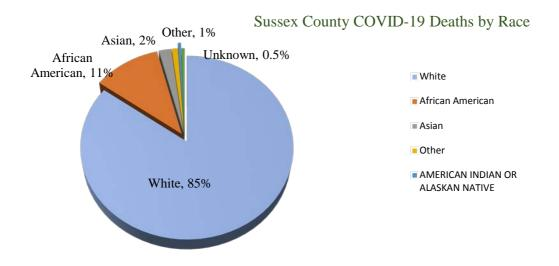
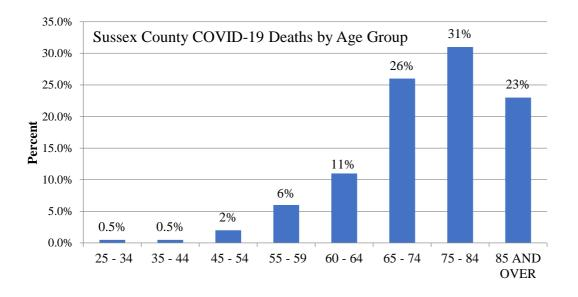


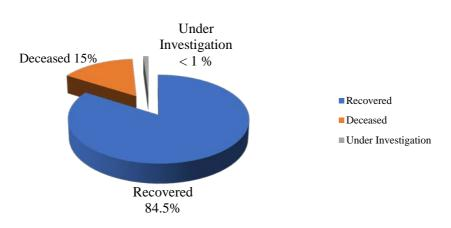
Figure 9: Sussex County COVID-19 Deaths by Age Group



### **Table 9**: Sussex County COVID-19 Cases by Outcome - 07/09/2020

| Total Number of Cases |
|-----------------------|-----------------------|-----------------------|-----------------------|
|                       | Recovered             | Deceased              | Under Investigation   |
| 1,265                 | 1,265 1,067           |                       | 4                     |

## Figure 10: Sussex County COVID-19 Cases by Outcome



Sussex County COVID-19 By Outcome

\_END\_ July 10, 2020