Sussex County COVID-19 Weekly Report 01/01/2020 - 06/18/2020

Table 1: Sussex County Total COVID-19 Cases by Municipality

FROM 01/01/202	REPORT NJJHealth
	COUNT
MUNICIPALITY: ANDOVER BOROUGH	2
MUNICIPALITY: ANDOVER TOWNSHIP	237
MUNICIPALITY: BRANCHVILLE BOROUGH	5
MUNICIPALITY: BYRAM TOWNSHIP	54
MUNICIPALITY: FRANKFORD TOWNSHIP	84
MUNICIPALITY: FRANKLIN BOROUGH	46
MUNICIPALITY: FREDON TOWNSHIP	19
MUNICIPALITY: GREEN TOWNSHIP	17
MUNICIPALITY: HAMBURG BOROUGH	29
MUNICIPALITY: HAMPTON TOWNSHIP	32
MUNICIPALITY: HARDYSTON TOWNSHIP	55
MUNICIPALITY: HOPATCONG BOROUGH	127
MUNICIPALITY: LAFAYETTE TOWNSHIP	12
MUNICIPALITY: MONTAGUE TOWNSHIP	29
MUNICIPALITY: NEWTON TOWN	105
MUNICIPALITY: OGDENSBURG BOROUGH	16
MUNICIPALITY: SANDYSTON TOWNSHIP	7
MUNICIPALITY: SPARTA TOWNSHIP	107
MUNICIPALITY: STANHOPE BOROUGH	21
MUNICIPALITY: STILLWATER TOWNSHIP	13
MUNICIPALITY: SUSSEX BOROUGH	13
MUNICIPALITY: VERNON TOWNSHIP	133
MUNICIPALITY: WANTAGE TOWNSHIP	53
	TOTAL CASES 1,216

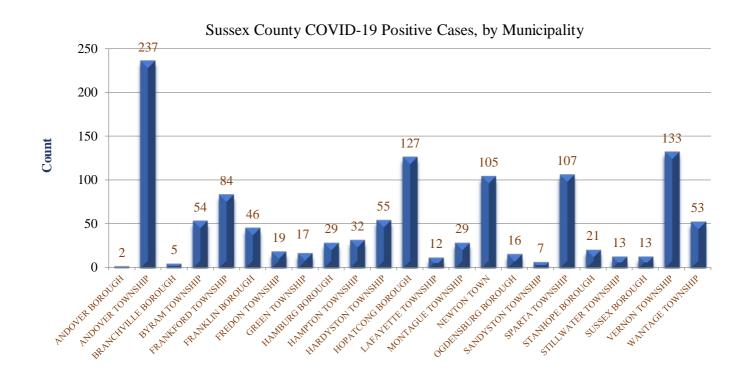


Figure 1: Sussex County Total COVID-19 Cases by Municipality

Figure 2: Sussex County Positive COVID-19 Cases by Reported Date

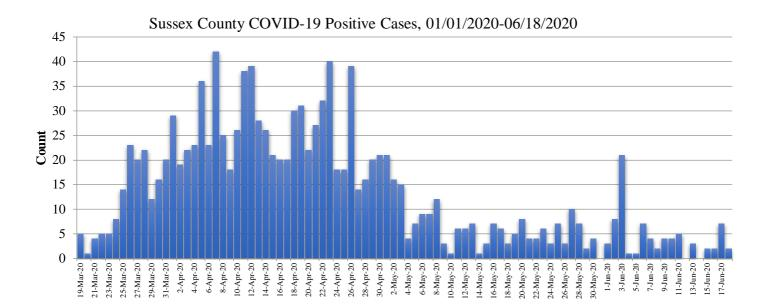
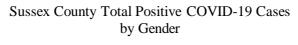


Table 2: Sussex County Positive COVID-19 Cases by Gender

Gender	Count	Percentage
Female	631	52%
Male	585	48%

Figure 3: Sussex County Positive COVID-19 Cases by Gender



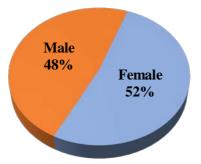


Table 3: Sussex County Positive COVID-19 Cases by Race

Race	Count	Percentage
AMERICAN INDIAN OR ALASKAN NATIVE	2	0.1%
ASIAN	40	3%
BLACK OR AFRICAN AMERICAN	70	6%
NATIVE HAWAIIAN OR OTHER PACIFIC ISLANDER	3	0.1%
WHITE	1,017	84%
OTHER	41	3%
UNKNOWN	43	3.5%

Figure 4: Sussex County Positive COVID-19 Cases by Race

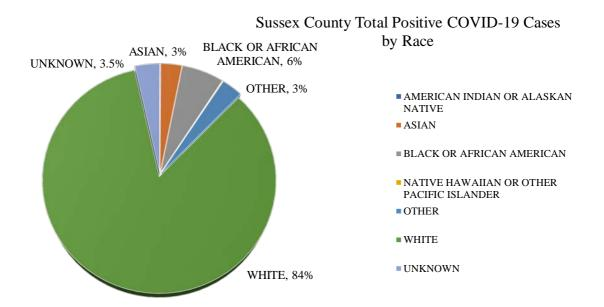


Table 4: Sussex	County Positive	COVID-19 Cases by Age
-----------------	-----------------	-----------------------

Minimum Age	Average Age	Maximum Age
3 Months	55Y 9M	105 Y

Figure 5: Sussex County Positive COVID-19 Cases by Age Group

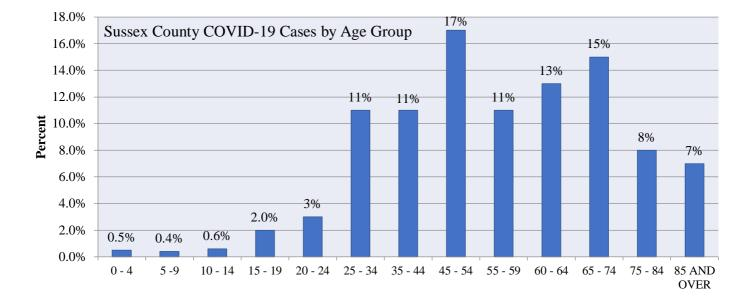


Table 5: Sussex County COVID-19 Deaths by Municipality, 01/01/2020 - 06/18/2020

Communicable Disease Reporting and Surveillance System

d CDRSS STATISTICS REPORT DATE FOR REPORT FROM 01/01/2020 TO 06/18/2020 GROUP BY: DEATHS BY MUNICIPATILTY



	COUNT
MUNICIPALITY: ANDOVER TOWNSHIP	107
MUNICIPALITY: BYRAM TOWNSHIP	3
MUNICIPALITY: FRANKFORD TOWNSHIP	22
MUNICIPALITY: FRANKLIN BOROUGH	2
MUNICIPALITY: FREDON TOWNSHIP	1
MUNICIPALITY: HAMBURG BOROUGH	1
MUNICIPALITY: HAMPTON TOWNSHIP	2
MUNICIPALITY: HARDYSTON TOWNSHIP	3
MUNICIPALITY: HOPATCONG BOROUGH	8
MUNICIPALITY: MONTAGUE TOWNSHIP	4
MUNICIPALITY: NEWTON TOWN	12
MUNICIPALITY: OGDENSBURG BOROUGH	1
MUNICIPALITY: SANDYSTON TOWNSHIP	1
MUNICIPALITY: SPARTA TOWNSHIP	9
MUNICIPALITY: STANHOPE BOROUGH	1
MUNICIPALITY: STILLWATER TOWNSHIP	1
MUNICIPALITY: SUSSEX BOROUGH	1
MUNICIPALITY: VERNON TOWNSHIP	6
MUNICIPALITY: WANTAGE TOWNSHIP	1
TOTAL FC	DR PAT DIED 186

Deceased	Age	Gender	Township	Date of Death	Case Status
1	92Y 1M	FEMALE	ANDOVER TOWNSHIP	06/01/2020	PROBABLE

(*On 6/18/20, the State CDRSS added 1 probable case which occurred earlier in the month)

Confirmed Case: Meets confirmatory laboratory evidence.

Probable Case:

Meets clinical criteria AND epidemiologic evidence with no confirmatory laboratory testing performed for COVID19, or Meets presumptive laboratory evidence AND either clinical OR epidemiologic linkage criteria, or Meets vital records criteria with no confirmatory laboratory testing performed for COVID19

Figure 6: Sussex County COVID-19 Deaths by Municipality

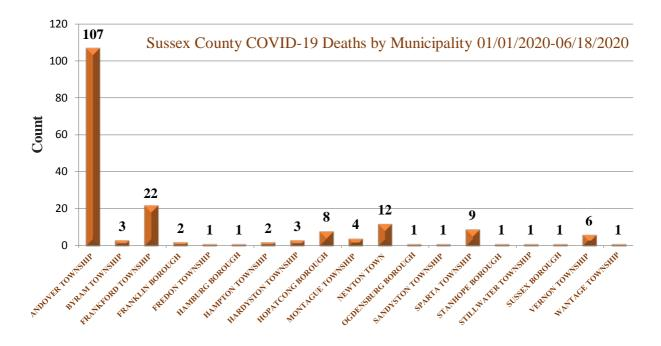
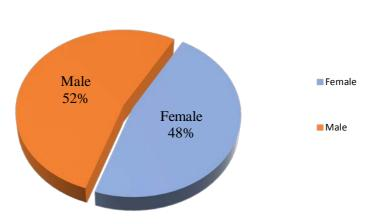


Table 7: Sussex County COVID-19 Deaths by Gender

Gender	Count	Percentage
Female	89	48%
Male	97	52%

Figure 7: Sussex County COVID-19 Deaths by Gender

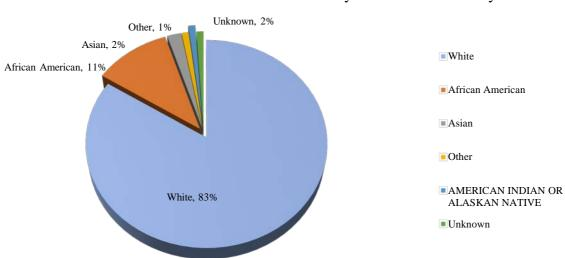


Sussex County COVID-19 Deaths by Gender

Table 8: Sussex County COVID-19 Deaths by Race

Race	Count	Percentage
White	155	83%
African American	20	11%
Asian	4	2%
AMERICAN INDIAN OR		
ALASKAN NATIVE	1	1%
Other	2	1%
Unknown	4	2%

Figure 8: Sussex County COVID-19 Deaths by Race



Sussex County COVID-19 Deaths by Race

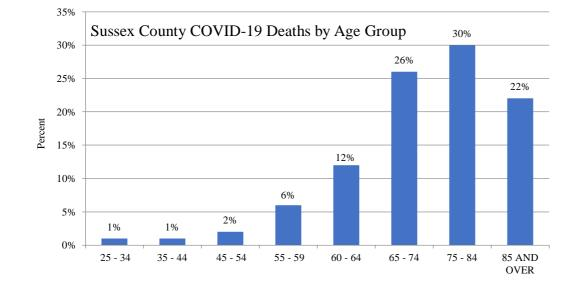
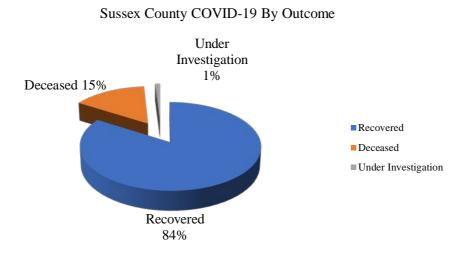


Figure 9: Sussex County COVID-19 Deaths by Age Group

Table 9: Sussex County COVID-19 Cases by Outcome – 06/18/2020

| Total Number of Cases |
|-----------------------|-----------------------|-----------------------|-----------------------|
| | Recovered | Deceased | Under Investigation |
| 1,216 | 1,017 | 186 | 13 |

Figure 10: Sussex County COVID-19 Cases by Outcome



END June 19, 2020