Sussex County COVID-19 Weekly Report 01/01/2020 - 05/21/2020

Table 1: Sussex County Total COVID-19 Cases by Municipality

Communicable Disease Reporting and Surveillance System

CDRSS STATISTICS REPORT

DATE FOR REPORT

FROM 01/01/2020 TO 05/21/2020

GROUP BY: TOTAL CASES BY MUNICIPALITY



	COUNT
MUNICIPALITY: ANDOVER BOROUGH	2
MUNICIPALITY: ANDOVER TOWNSHIP	200
MUNICIPALITY: BRANCHVILLE BOROUGH	4
MUNICIPALITY: BYRAM TOWNSHIP	47
MUNICIPALITY: FRANKFORD TOWNSHIP	75
MUNICIPALITY: FRANKLIN BOROUGH	42
MUNICIPALITY: FREDON TOWNSHIP	17
MUNICIPALITY: GREEN TOWNSHIP	12
MUNICIPALITY: HAMBURG BOROUGH	26
MUNICIPALITY: HAMPTON TOWNSHIP	30
MUNICIPALITY: HARDYSTON TOWNSHIP	50
MUNICIPALITY: HOPATCONG BOROUGH	110
MUNICIPALITY: LAFAYETTE TOWNSHIP	9
MUNICIPALITY: MONTAGUE TOWNSHIP	22
MUNICIPALITY: NEWTON TOWN	98
MUNICIPALITY: OGDENSBURG BOROUGH	15
MUNICIPALITY: SANDYSTON TOWNSHIP	6
MUNICIPALITY: SPARTA TOWNSHIP	102
MUNICIPALITY: STANHOPE BOROUGH	20
MUNICIPALITY: STILLWATER TOWNSHIP	11
MUNICIPALITY: SUSSEX BOROUGH	8
MUNICIPALITY: VERNON TOWNSHIP	122
MUNICIPALITY: WANTAGE TOWNSHIP	51

TOTAL CASES 1,079

Figure 1: Sussex County Total COVID-19 Cases by Municipality

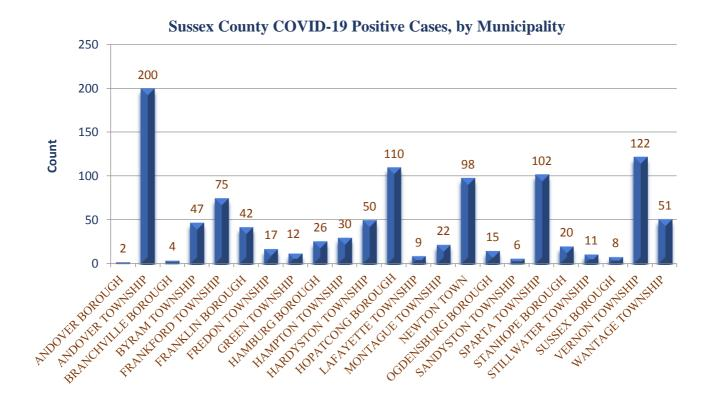


Figure 2: Sussex County Positive COVID-19 Cases by Reported Date

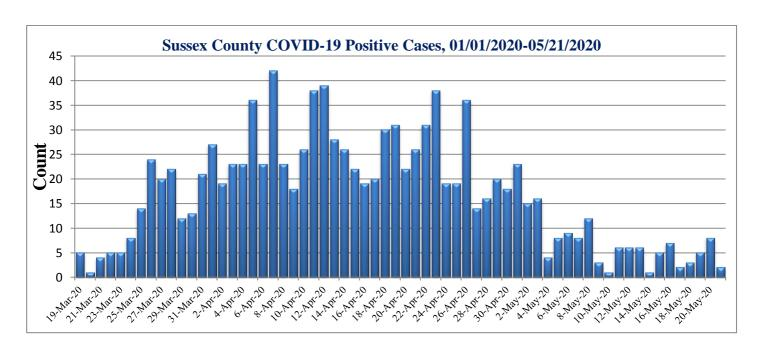


Table 2: Sussex County Positive COVID-19 Cases by Gender

Gender	Count	Percentage
Female	553	51.0%
Male	526	49.0%

Figure 3: Sussex County Positive COVID-19 Cases by Gender

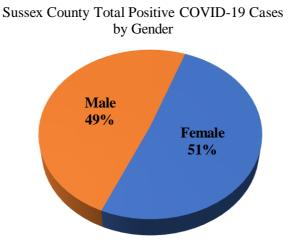


Table 3: Sussex County Positive COVID-19 Cases by Race

Race	Count	Percentage
WHITE	802	74%
BLACK OR AFRICAN AMERICAN	57	5%
ASIAN	31	3%
NATIVE HAWAIIAN OR OTHER PACIFIC ISLANDER	2	0.2%
AMERICAN INDIAN OR ALASKAN NATIVE	1	0.1%
OTHER	39	4%
UNKNOWN	147	14%

Figure 4: Sussex County Positive COVID-19 Cases by Race

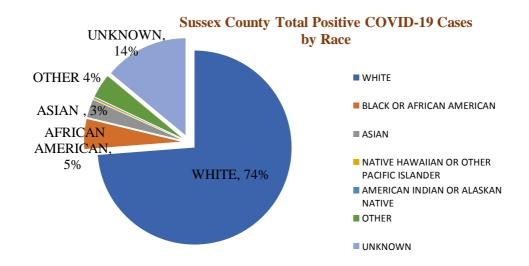


Table 4: Sussex County Positive COVID-19 Cases by Age

Minimum Age	Average Age	Maximum Age
3 Months	55Y 9M	105 Y

Figure 5: Sussex County Positive COVID-19 Cases by Age Group

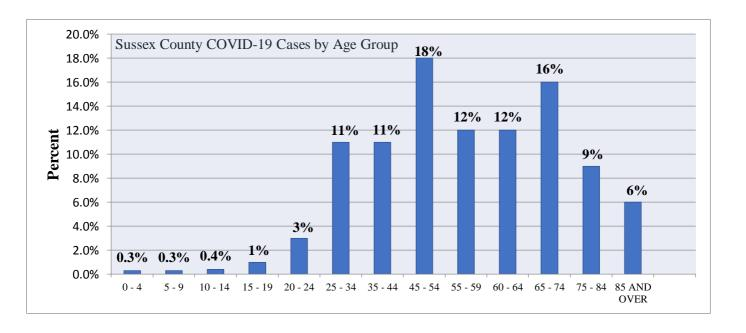


Table 5: Sussex County COVID-19 Deaths by Municipality, 01/01/2020-05/21/2020

Communicable Disease Reporting and Surveillance System

DATE FOR REPORT FROM 01/01/2020 TO 05/21/2020 GROUP BY: DEATHS BY MUNICIPATILTY



		COUNT
MUNICIPALITY: ANDOVER TOWNSHIP		82
MUNICIPALITY: BYRAM TOWNSHIP		2
MUNICIPALITY: FRANKFORD TOWNSHIP		19
MUNICIPALITY: FRANKLIN BOROUGH		2
MUNICIPALITY: HAMPTON TOWNSHIP		2
MUNICIPALITY: HOPATCONG BOROUGH		5
MUNICIPALITY: MONTAGUE TOWNSHIP		2
MUNICIPALITY: NEWTON TOWN		11
MUNICIPALITY: SANDYSTON TOWNSHIP		1
MUNICIPALITY: SPARTA TOWNSHIP		7
MUNICIPALITY: STANHOPE BOROUGH		1
MUNICIPALITY: VERNON TOWNSHIP		6
MUNICIPALITY: WANTAGE TOWNSHIP		1
	TOTAL FOR PAT DIED	141

Table 6: Sussex County New Reported COVID-19 Related Deaths - 05/21/2020

Deceased	Age	Gender	Township
0			

Figure 6: Sussex County COVID-19 Deaths by Municipality

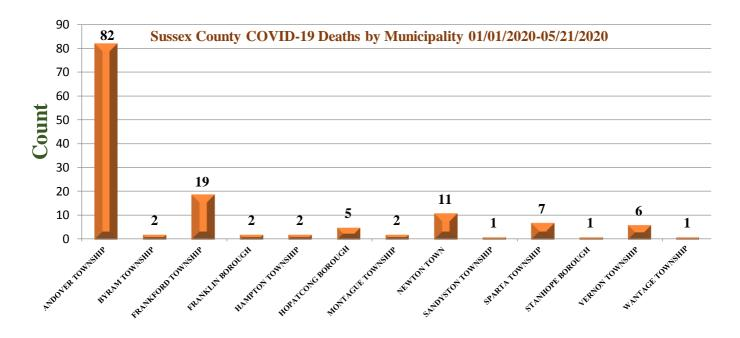


Table 7: Sussex County COVID-19 Deaths by Gender

Gender	Count	Percentage
Female	66	47%
Male	75	53%

Figure 7: Sussex County COVID-19 Deaths by Gender

Sussex County COVID-19 Deaths by Gender

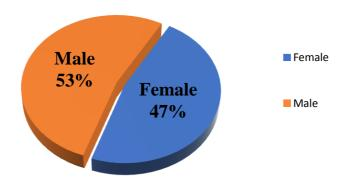


Table 8: Sussex County COVID-19 Deaths by Race

Race	Count	Percentage
White	114	81%
African American	12	8%
Asian	4	3%
Other	2	2%
Unknown	9	6%

Figure 8: Sussex County COVID-19 Deaths by Race

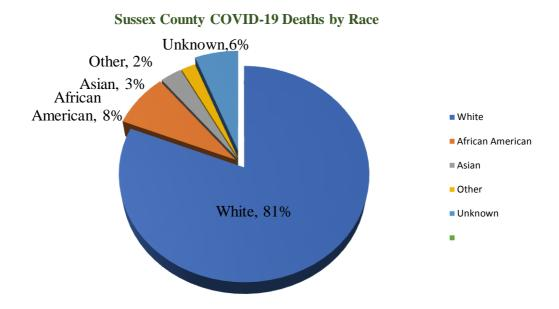


Figure 9: Sussex County COVID-19 Deaths by Age Group

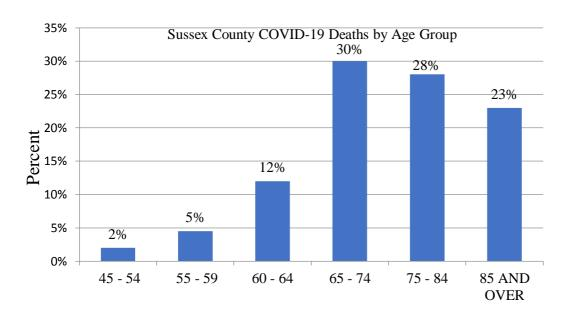
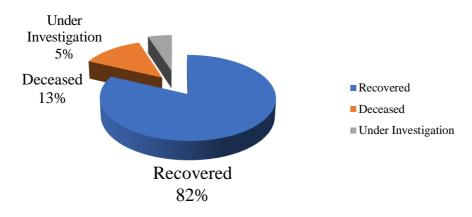


Table 9: Sussex County COVID-19 Cases by Outcome – 05/21/2020

Total Number of Cases	Total Number of Cases Recovered	Total Number of Cases Deceased	Total Number of Cases Under Investigation
1,079	884	141	54

Figure 10: Sussex County COVID-19 Cases by Outcome





END May 22, 2020